NIAGARA CLASSIC **MUSTANG CLUB** The Pony Express

Celebrating Our 26th Year

A LITTLE HISTORY TRIBUTE:

October 2017

Maintenance Tips

Mustang

10. MUSTANG GOT HIGH FOR ITS 50TH BIRTHDAY.

Inside this Issue: History Tribute Editors Report Presidents Report

Membership **Upcoming Events**

Spencer Platt// Getty

In 2014, the newly redesigned 2015 Mustang GT convertible was taken in pieces up a freight elevator to the top of the Empire State Building and then assembled high in the sky, commemorating the marque's return to the city that started it all when the 'Stang debuted at the World's Fair there 50 years prior.

Money is like an arm or leg - use it or lose it. - "Henry Ford"

www.niagaramustangs.com

Annual membership Dues are \$35.00
Cheques can be made payable to
Niagara Classic Mustang Club
217 Quaker Road
Welland, Ont
L3C 3G6



Message from the President

Members

Happy Thanksgiving to all members and hope

you had your fill of turkey.



Thanks to the members who came out to friskey Beaver


Was a beautiful day and was not many spectators it was still a fun day.

Hope to see many out for the AGM Nov 4 th There will be many spots to fill on the board. So to have an active club we need volunteers Please think it over and take part in a very important night.

Till Then Safe Cruising!!! Les







How To Prep Your Car for Long-Term Storage

There are a number of times when people need to store a vehicle for an extended period of time. Maybe you have a convertible that you love to drive in the summer, but winter is on the way. Or perhaps you're going to leave town for a job or an extended vacation. Maybe you are in the military and are being deployed overseas.

Whatever the reason for your time away from the vehicle, you'll need to put it in storage. If you simply let your vehicle sit on the street or in a garage for an extended period of time, you may return to a dead battery or — worse yet — a damaged engine, ruined tires and a rat's nest under your hood.

Here are important steps to take before you store a vehicle. They will preserve the life of the engine and ensure that your car starts when you return to it.

Keep It Covered

A garage is the ideal place to store a vehicle. This will protect it from the elements and keep it at a temperature that's relatively stable. If you don't have a garage and you can find accommodation at a reasonable price, consider putting the car in a public storage facility.

If you have to leave the car outdoors, consider getting a weatherproof car cover. This will help keep the car clean and dry. Clean It Up

It may seem counterintuitive to get the car washed when you're putting it away for months, but it is an easy step and one that shouldn't be overlooked. Water stains or bird droppings left on the car can damage the paint. Make sure to clean the wheels and undersides of the fenders to get rid of mud, grease or tar. For added protection, give the car a coat of wax. Change the Oil

Skip this step if you're only storing the car for a week or two. Consider getting the oil changed if you will be storing the vehicle for longer than 30 days. Ford recommends this in its owner's manuals, saying that used engine oil has contaminants that could damage the engine.

Top Off the Tank

This is another long-term car storage tip. Fill the tank with gas if you expect the car to be in storage for more than 30 days. This will prevent moisture from accumulating inside the fuel tank and keep the seals from drying out. You should also purchase a fuel stabilizer such as Sta-bil, to prevent ethanol buildup and protect the engine from gum, varnish and rust. The fuel stabilizer will prevent the gas from deteriorating for up to 12 months.

Keep It Charged

An unattended battery will eventually lose its charge. Get someone to start the car every two weeks and drive it for about 15 minutes, if possible. Driving the car periodically has several benefits. It will maintain the battery's charge, help the car "stretch its legs" and keep the engine and other components properly lubricated. It is also a good idea to run the airconditioner to keep the parts in working order and the air quality fresh.

If you cannot arrange for someone to start the car, there are two other options. The low-tech solution is to disconnect the negative battery cable. You'll likely lose the stereo presets, time and other settings. If you want to keep those settings and ensure that your battery starts the moment you return, purchase a battery tender, also known as a trickle charger. This device hooks up to your car battery on one end and plugs into a wall outlet on the other. It delivers just enough electrical power to prevent the battery from discharging.

Don't Use the Parking Brake

It's usually a good idea to use the parking brake, but don't do it when you leave a car in storage. If the brake pads make contact with the rotors for too long, there is a chance that they might fuse. Instead, purchase a tire stopper, also called a chock, to prevent the car from moving.

Prevent Flat Spots

Make sure your tires are inflated to the recommended tire pressure. If a vehicle is left stationary for too long, the tires could develop flat spots as the weight of the vehicle presses down on the tires' footprints. This process occurs at a faster rate in colder temperatures and with vehicles equipped with performance tires or low-profile tires.

In some cases, simply having someone drive the car for a while will bring the tires up to their normal operating temperature and get rid of any flat spots. In more severe cases, a flat spot can become a permanent part of the tire and it will need to be replaced.

If your car will be in storage for more than 30 days, consider taking the wheels off and placing the car on jack stands at all four corners. This step requires more work, but it can save you from needing a new set of tires. Your tires will be in much better shape when you return if they haven't had the weight of the vehicle resting on them for a month or more.

Keep Critters Out

A garage will keep your car dry and relatively warm. Unfortunately, those are also two things that make a garaged car attractive to rodents. There are plenty of places in your car for critters to hide, and plenty of things for them to chew on. Try to cover any gaps where a mouse could enter, such as the exhaust pipe or an air intake. Steel wool works well for this. Next, spread mothballs or cotton swabs dipped in peppermint oil along the perimeter of the vehicle. The smell is said to drive mice away.

If you want to take a more proactive approach, lay down a few mousetraps and some rat poison. Just make sure someone can check the garage periodically, in case there are some casualties. Otherwise, you'll have to deal with a smell much worse than mothballs when you take the car out of storage.

Maintain Insurance

You might be tempted to cancel your auto insurance when your vehicle is in storage. Although that might initially save money, there is a chance that the insurance company will raise your rates due to the gap in coverage, which could cost you more in the long run. This can vary based on where you live and who your provider is, so contact your insurance company to see what options are available to you.

Get Back in Action

Here's a checklist of what to do when you're ready to bring your vehicle out of storage:

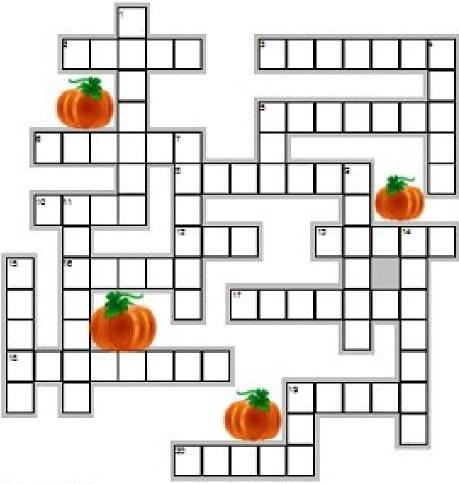
- Check under the hood for any evidence of rodents. Look for chewed belts, hoses, wires or nests. If you covered the muffler or air intake, remove that material before you start the car.
- Check the windshield wipers to see if the rubber is cracked or brittle.
- Check tire pressure and inflate the tires to the recommended specs.
- Check the brakes. Rust may have accumulated on the rotors. In most cases, this should go away after you drive the vehicle for a short time.
- Check fluids to make sure there have been no leaks and that they are at the recommended levels.
- If the battery cable has been disconnected, make sure that you reconnect it and that the battery terminals are clean.
- Wash your vehicle to remove any dirt that may have accumulated.



Any Ideal what Year This is in Storage????

Halloween Crossword Fill-In

Place each of the words below into the puzzle. Use the number of letters in each word to help you figure out where it belongs. This is a bit tricky, so use a pencil!



Edga+Cross-ord.com

3-letter words BAT CAT OWL

4-letter word MOON 5-letter words

BROOM GHOST NIGHT

SCARY

TRICK

6-letter words SPIDER SPOOKY SWEETS 7-letter words

CARVING COBWEBS COSTUME

LANTERN

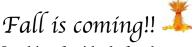
OCTOBER PARTIES

PUMPKIN

8-letter words SKELETON



© 2011 www.word-game-world.com All Rights Reserved.



Looking for ideals for the newsletter any ideals would be more than welcome Any ideals for events also are welcome and more pictures!!!

Diane & Bruce

To share Pictures forward to Stella niagaraclassicmustangs@gmail.com

Up Coming Events

• Nov 4th NCMC AGM @ Betty's Chippawa
Dec 9th NCMC Christmas Party Casa Blanca Stoney Creek

EXECUTIVE Team contacts: All can be contacted by

niagaraclassicmustangs@gmail.com

President: Less Klodnicki Vice President: Bruce Metcalf Secretary: Jennifer Legros

Treasurer: Al Toner

Newsletter; Diane Holmes-Metclaf Membership: Kathy McCalmont Past President: Barry Andersen Hospitality: Ann Andersen/Marg Toner

Website: Stella Weir









AIN'T NO SUCH THING AS



For Sale

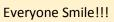
18" Dia. Complete with Mustang Center Cap. \$100.00

Call Bruce :905-380-9721

Juskey Fall Cas Cantos















Showyour NCMC Membership Card and receive 20% off parts and labour! (SVI parts excluded)

Ed Learn Ford Lincoln has been in business since 1978. We are the region's top selling Ford Store Our large service bays allows for servicing all makes and models up to F-550's Our huge parts inventory stocks the parts you need for your Mustang and other Ford vehicles.

Ed Learn Ford is now an authorized Roush Dealer

Join us Saturday June 3rd 2017 for Niagara classic Mustang Club

Car Show



ED LEARN FORD LINCOLN (905) 684 8791 www.edlearnford.com



Farm and Lawn Equipment 2461 Highway 56 Binbrook

Ph: 905-572-6714 Email: info@oneils.ca













Competitive prices we service what we sell!



T: 1.800.461.4099 P: 905.640.4111 F: 905.640.4450





37 Sandiford Drive, Suite 100 Stoutfylle, ON L4A 3Z2

www.lantinsurance.ca





J&J AUTOMOTIVE

SPECIALIZING IN H-PERFORMANCE PARTS YLINDER HEAD PORTING, CUSTOM ENGINES, OJETS, FABRICATION DOMESTIC-IMPORT-MARINE ENGINI DYNO & FLOWBENCH SERVICES

Jim Wildgoose

jim@wildgooseperformance.com

251 Greenmountain Rd.-Stoney Creek-Ontario-Canada-L8J 2Z5 TEL:(905)664-4785 Fax:(905)664-8623 www.wildgooseperformance.com





BRYAN PAYNE PHILIP PAYNE

23 Seapark Dr Unit 5 St. Catharines, 0n L2M 6S5 905 646 5700

www.krown.com krownrustproof@cogeco.net

Sponsors

Welcome to Betty's



A Niagara Falls attraction for over 45 years

Come to Betty's for the best home cooking in Niagara.

All served in a comfortable relaxed atmosphere,
guaranteed to make you feel like one of the family.

Try our fish and chips - they made us famous.

Betty's Restaurant

Family Re-dauxant of the Year

8921 Sodom Road, Niagara Falls, Canada Phone: 905.295.4436 www.bettysrestaurant.com



PHONE: 289-738-2035 EMAIL: jp@klearkustoms.com www.klearkustoms.com